# JX 2-170 G10 NT20 (Ex)



Electric - Qmax 45 m<sup>3</sup>/h - 750 l/min (198 USgpm) - Hmax 37 m (121 ft) Code on request



Indicative picture of the product

#### **Product Data**

Suction port

Threaded - 2" ISO 228 (BSP)

Delivery port

Threaded - 2" ISO 228 (BSP)

45 m<sup>3</sup>/h - 750 l/min (198 USgpm)

37 m (121 ft)

Solids handling

13 mm (0.5")

Motor power

4 kW - 5,5 HP

Motor type

**IEC** standard

**Cast iron frame** 

Motor brand

**CEMP** 

Weight

**Benefits** 

4) Wear plate

the impeller

impeller

1) Rapid self-priming

3) Semi-open impeller

5) Easy maintenance

2) High resistance

139 kg (306 lb)

#### Close-coupled self-priming centrifugal pump with electric motor

#### **Characteristics**

The J series self-priming centrifugal pumps are used in applications where a rapid priming capacity is required from demanding suction heights combined with the ability to transfer and manage polluted fluids, dirty and abrasives with suspended large diameter solids. The system is based on an inspectable pump casing which also acts as a water tank allowing a first quick priming without auxiliary systems, simplifying management of the system and reducing the time for maintenance. Within the physically permitted suction height limits, J pumps are a more comfortable and reliable solution than submersible pumps and vertical submersed impeller pumps. JX pumps include a thermocouple for back-sealing quench fluid temperature measurement. The pumping units in accordance with Directive 2014/34 / EU, have the following identification marking:





#### **Applications**

#### Industry:

clean, dirty, sandy, muddy, neutral, alkaline, acidic liquids; low viscous petroleum products, solvents even if dirty; milk of lime, caustic soda; washing, cooling, recirculation, smoke scrubbing.

#### Treatment:

pumping polluted corrosive wastewater containing sand, mud or solids in suspension; dosing neutralizing liquids; pumping out settled sludge.

loading and unloading; bilge pumping; washing, firefighting, stripping, sanitary duty and circulation.

## Agriculture:

Without foot valve up to a height of 7.5 m (24.5 ft)

To abrasive liquids which are turbid and sandy

Easily replaceable cast iron wear plate, front to

Removable front cover for direct access to the

High thickness casting impact resistant

surface irrigation; liquid manure oxygenation; transfer and spraying liquid manure or fertilizers; distribution of liquid animal feed; transfer of wine must; washing.

Varisco S.r.I. has certified its Quality, Environment and Safety Management System in accordance with the requirements of the international standard ISO 9001-14001-45001, recognized by the Lloyd Register.

Data sheet: code on request © Varisco S.r.l. 2021

# JX 2-170 G10 NT20 (Ex)



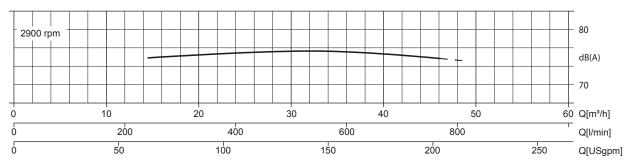
#### **PERFORMANCE CURVES**

Test according to UNI EN ISO 9906 standard - level 2B Test liquid: clean water, density 1.000 kg/m³ Spherical solids handling: D.13 mm (0.5")

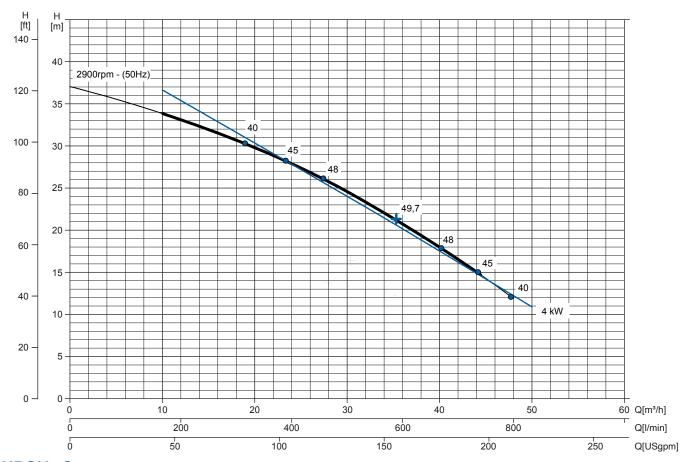
Priming time (2,900 rpm): **26s from 1,5 m (5 ft)** Installed power: **4 kW - 5,5 HP (2900 rpm)** 

#### **Noise Curve**

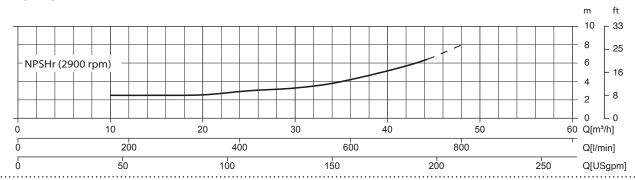
dB(A)=max noise level at 1 m



### **Multiple Speed Curve**



#### **NPSHr Curve**



# JX 2-170 G10 NT20 🖎



#### **TECHNICAL DATA**

#### **Pump**

Pump model	J2-170
Qmax [2,900 rpm]	45 m³/h - 750 l/min (198 USgpm)
Hmax [2,900 rpm]	37 m (121 ft)
Suction port	Threaded - 2" ISO 228 (BSP)
·	, ,
Delivery port	Threaded - 2" ISO 228 (BSP)
Impeller type	Semi-open, 3 vanes
Solids handling	13 mm (0.5")
Casing	EN 1561 EN-GJL-200 cast iron
Impeller	EN 1563 EN-GJS-500 cast iron
Wear plate	EN 1561 EN-GJL-200 rubberized cast iron
Non-return valve	Check-valve, NBR
Shaft	C45E EN 10083-2 steel
Mechanical seal	Silicon carbide / Silicon carbide
Elastomers	NBR
Lubrification	Liquid
Thermocouple	"J" type - Temperature range from 0° up to 300°C
Oiler	Glass - Capacity 140 cc

#### Motor

Mains supply (Three-phase)	220 VD/380 VY ± 5%	230 VD/400 VY ± 5%	240 VD/415 VY ± 5%
Frequency (Nominal speed)		50 Hz ± 2% / 2,900 rpm	
Absorbed current	7,5 A (Y)	7,27 A (Y)	7,03 A (Y)
Starting Current Is/In	7.4	7.7	8
Efficiency (100%)	88,1% (IE3)	88,1% (IE3)	88,1% (IE3)
Model		CEMP	
Standards		IEC 60034-1	
Construction		cast iron, TEFC	
Mounting arrangement		IM 2101 B34	
No. poles		2	
Rated power		4 kW - 5,5 HP	
Degree of protection		Ex-db IIB T4 Gb / IP55	
Markings		CE	
Insulation class/Temperature		F/80°K	
Duty type		Continuous - S1	
Temperature sensors		PTC, available as option	

#### Arrangement

Model	Close-coupled N
Dimensions	357 x 805 x 475 mm (14 x 31 x 18")
Coating	Polyurethane enamel, average thickness of 100 μm
Color	RAL 5010 blue (standard)
Features	Close-coupled with rigid coupling "N"
Height connection	0,3 m (12")

#### **Optionals**

Flanged ports DN50 PN16 EN1092-2 Type B	cod. 10042783	
Flanged ports 2" ANSI B16.1 Class 125 R.F.	cod. 10042818	

#### Weight

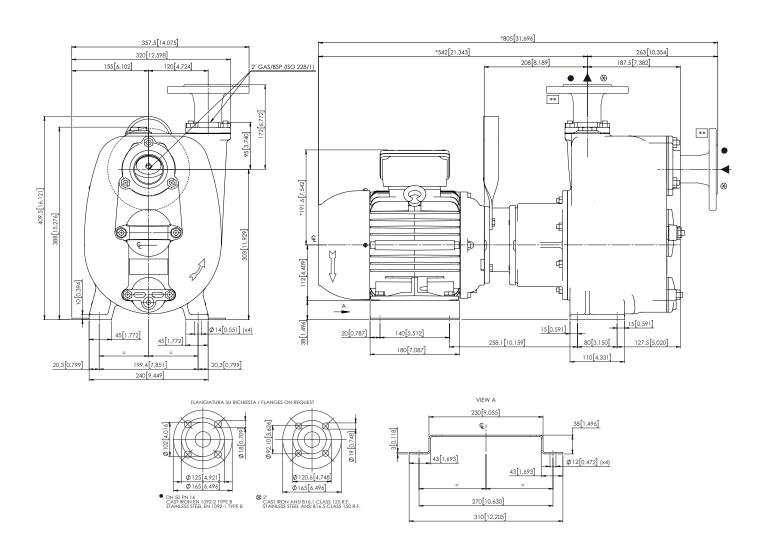
Net weight	139 kg (306 lb)

# JX 2-170 G10 NT20 🖎



#### **DIMENSIONS**

mm [in]



#### **PACKAGING DIMENSIONS**

#### **Dimensions**

JX 2-170 G10 NT20 (L x W x H mm) Gross weight (pump + packing) 720 x 270 x 480 + BOX 149 kg (328 lb) Kg

